

## LTBRZ3-C-W-20 | DATASHEET

# LED bar light with integrated driving electronics, 300 mm length, continuous, white 6500 K, 20° lens





## **SPECIFICATIONS**

#### **Lighting specifications**

Illumination area width	(mm)	295
Illumination area height	(mm)	25
Emission angle	(°)	20
Number of LEDs		12
Light color, peak wavelength	l	white, 6500 K
Spectral FWHM	(nm)	-
Illuminance <sup>1</sup>	(klux)	49.0
Irradiance <sup>1</sup>	$(W/m^2)$	-
Diffuser	·	yes
Polarization film		no

## **Electrical specifications**

Supply voltage <sup>2</sup>	(V)	24
Peak power consumption	(W)	18
Operating mode		Continuous
Daisy chain		no
Max continuous current	(A)	0.750
Max pulse current	(A)	-
Minimum Ton	(µs)	1000
Maximum Ton	(ms)	-
Max duty cycle	(%)	100
Input connector		M12, 5 pins, male
Output connector		-
Cables <sup>3</sup>		CBLT014, CBLT015

#### **KEY ADVANTAGES**

#### **Integrated constant current driving electronics**

## **Daisy-chain option**

Easily connect up to 6 lights together.

## Wide selection

295x25 mm active area. Available in red, white, green blue and Infrared

## 5-pin M12 connector

Compact lightweight design with reduced thickness (33 mm)

**The LTBRZ3 series** consists of high intensity LED bar lights with integrated constant current driving electronics that can be used in a wide variety of general purpose machine vision applications both as front lights or as backlights.

#### **Mechanical specifications**

Width	(mm)	307
Height	(mm)	66
Thickness	(mm)	33
Mass	(g)	400
Clamping system		4x M5 threaded holes

#### **Environment**

Operating temperature	(°C)	0-40
Storage temperature	(°C)	0-50
Operating relative humidity	(%)	20-85, non condensing
IP rating		IP40
Installation		Indoor use only

## **Eye safety**

Risk group (CEI EN 62471:2010) Risk group 1

- Measured at 200 mm for models with lenses. Measured at emitting surface for backlight models.
- $^{\mathbf{2}}$  Tolerance  $\pm$  5 %
- <sup>3</sup> Not included. Must be ordered separately

### **COMPATIBLE PRODUCTS**

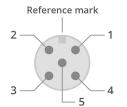
### Full list of compatible products available here.



A wide selection of innovative machine vision components.

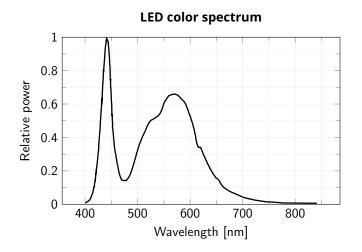


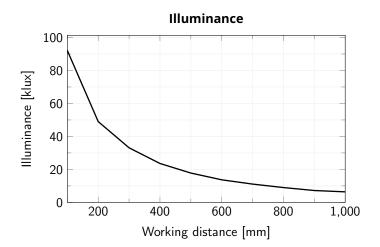
## **INPUT CONNECTOR PINOUT**



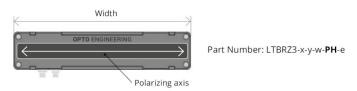
Pin	Function	Cable color
1	+24Vdc	Brown
2	NPN	White
3	GND	Blue
4	PNP	Black
5	Analogue dimming(0-10V)	Grey or green

Device side

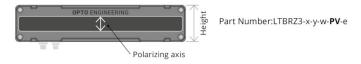




## **OPTIONAL POLARIZING SHEETS**



PV with vertical linear polarizer. Polarizing axis parallel to the active area height.



PH with horizontal linear polarizer. Polarizing axis parallel to the active area width.